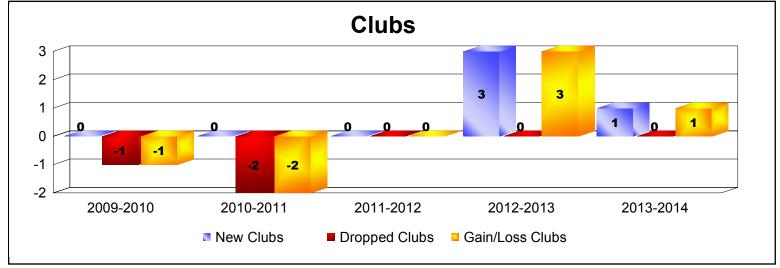
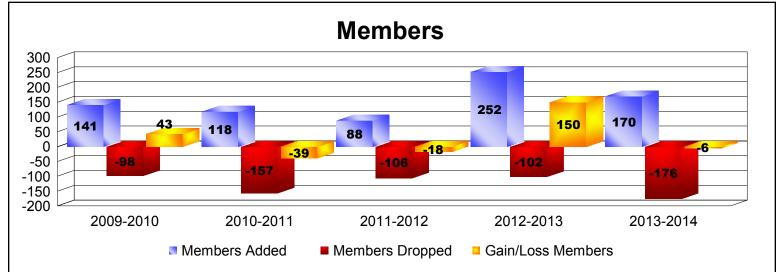
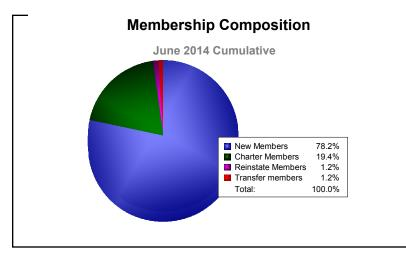
District 43 E

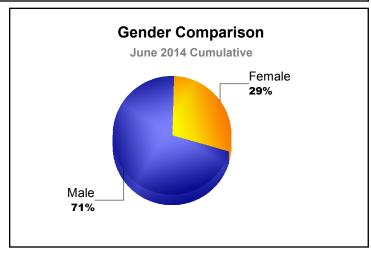
As of June 2014 Cumulative

Year	New Clubs	Dropped Clubs	Gain/ Loss Clubs	New Members	Charter Members	Reinstate Members	Transfer Members	Total Member Added	Total Members Dropped	Gain/ Loss Members
2009-2010	0	-1	-1	127	0	12	2	141	-98	43
2010-2011	0	-2	-2	106	0	7	5	118	-157	-39
2011-2012	0	0	0	79	0	4	5	88	-106	-18
2012-2013	3	0	3	161	86	2	3	252	-102	150
2013-2014	1	0	1	133	33	2	2	170	-176	-6
Average	1	-1	0	121	24	5	3	154	-128	26









MBR0065 Page 1 of 1 9/2/2014 12:32:28PM